

Name S

### Socrato SAT/ACT Comparison Report


S	A	Τ

Max Score: 1600

660

ACT Equivalent: 11

You Scored Higher on the SAT



SAT - Section Score and ACT Equivalent			ACT - Section Score and SAT Equivalent				
SAT Section	Score	ACT Equivalent	ACT Equivalent	ACT Section	Score	SAT Equivalent	SAT Equivalent
EBRW (200-800)	340	Eng+Read (2-72)	20	Eng+Read (2-72)	5	EBRW (200-800)	0
Math (200-800)	320	ACT Math (1-36)	13	Math (1-36)	6	SAT Math (200-800)	0

SAT - Test Scores		ACT - Test Scores			
Subjects	Score (200 – 800)	Subjects	Score (1 – 36)		
Reading Test Score	150	English	3		
W & L Test Score	190	Math	6		
Math Test Score	320	Reading	2		
		Science	3		

Test Date	Test Name
2021-04-01	SAT Form #4
2020-09-10	ACT Preparation Book 2015 - 2016 (Form 1572C PRE)

SAT - Item Counts		ACT - Item Counts		
Total Score	SAT Total score is the sum of 3 Test scores, Reading, Writing & Language and Math.	Total Score	ACT composite is average of 4 subject scores. English, Reading, Math and Science.	
Total Questions	110	Total Questions	215	
Evidence based Reading & Writing	Reading = 52 questions, Writing = 0 questions.	Read+Write	English = 75 questions, Reading = 40 questions.	
Math	SAT Math = 58 questions.	Math	ACT Math = 60 questions.	



#### Socrato SAT/ACT Comparison Report





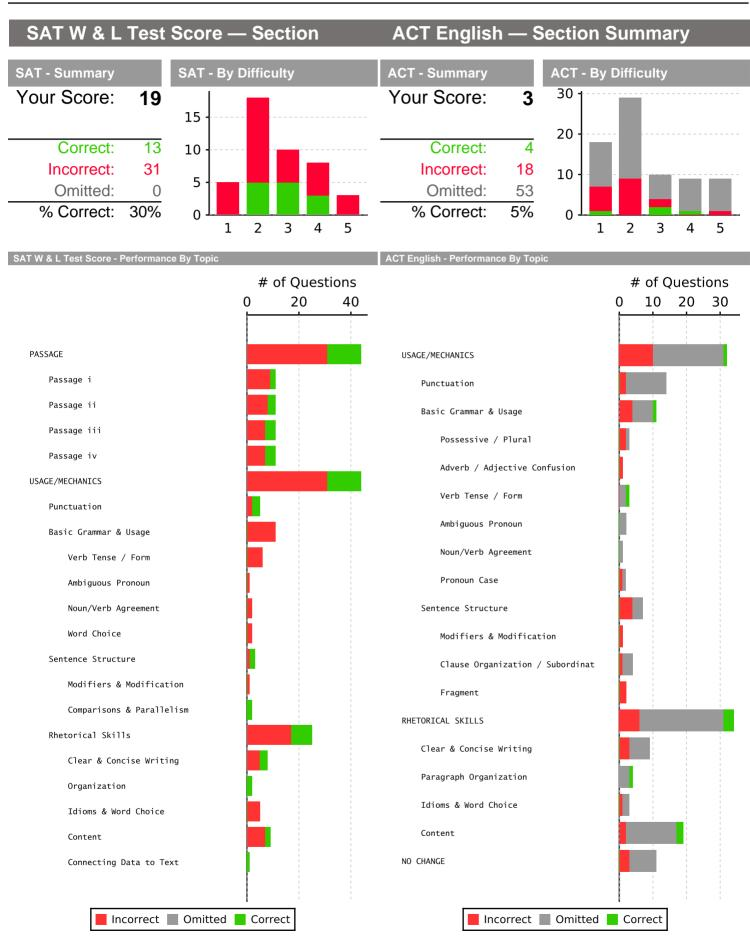
## Socrato SAT/ACT Comparison Report

# Subject Area & Question Type Analysis

Question Type	Correct	Wrong	Omit	Total	Raw	%Raw	Approx. Scaled Percentil
SAT Reading Test Score	7	45	0	52	7.0	13%	15
Reading Passage – Single	5	36	0	41	5.0	12%	
Reading Passage – Paired	2	9	0	11	2.0	18%	
SAT W & L Test Score	13	31	0	44	13.0	30%	19
Usage/Mechanics	3	9	0	12	3.0	25%	
Rhetorical Skills	10	22	0	32	10.0	31%	
SAT Math Test Score	8	41	9	58	8.0	14%	16
Math - Alg + Func	3	16	2	21	3.0	14%	
Math - Num + Operator	2	14	2	18	2.0	11%	
Math - Data, Stats + Probs	3	8	3	14	3.0	21%	
Math - Geometry and	0	3	2	5	0.0	0%	
ACT English	4	18	53	75	4.0	5%	3
Usage/Mechanics (UM)	1	14	25	40	1.0	2%	
Rhetorical Skills (RH)	3	4	28	35	3.0	9%	
ACT Math	2	9	49	60	2.0	3%	6
Pre-Algebra/Elem. Algebra (EA)	2	6	19	27	2.0	7%	
Inter. Alg./Coord. Geometry (AG)	0	2	17	19	0.0	0%	
Plane Geometry/Trigonometry	0	1	13	14	0.0	0%	
ACT Reading	1	5	34	40	1.0	3%	2
Social Studies/Sciences (SS)	0	0	20	20	0.0	0%	
Arts/Literature (AL)	1	5	14	20	1.0	5%	
ACT Science	1	9	30	40	1.0	3%	3
IOD - Interpretation of Data	0	2	14	16	0.0	0%	
SIN - Scientific investigation	0	5	6	11	0.0	0%	
EMI - Evaluation of Models,	1	2	10	13	1.0	8%	

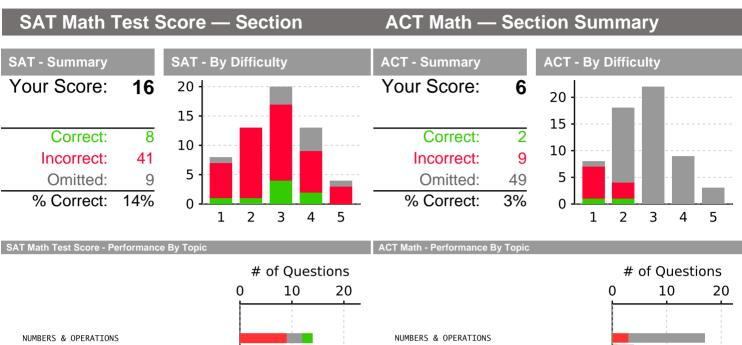


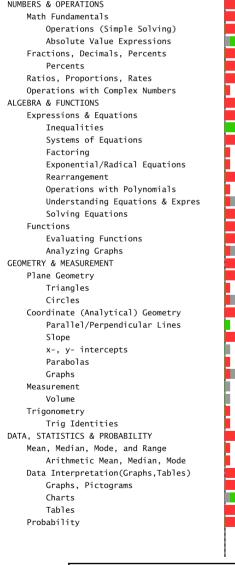
#### Socrato SAT/ACT Comparison Report

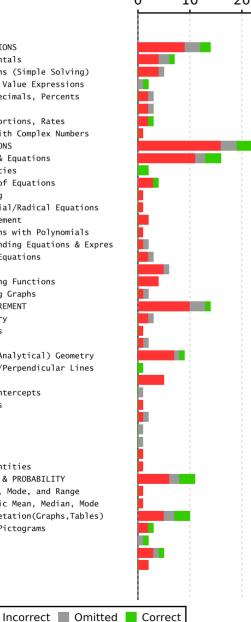


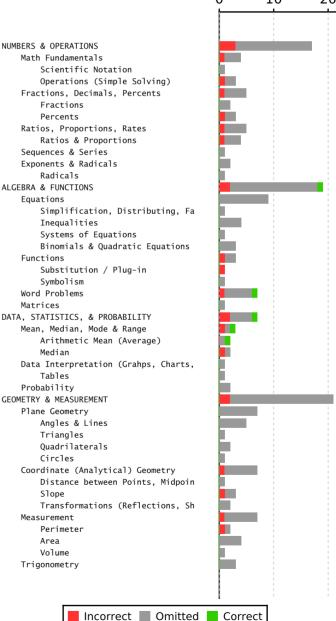


#### Socrato SAT/ACT Comparison Report











#### Socrato SAT/ACT Comparison Report



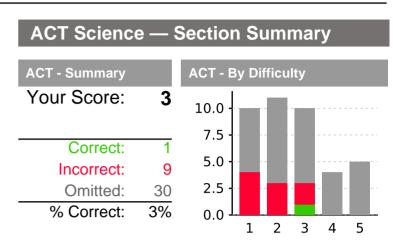
Incorrect 📕 Omitted 📕 Correct

Correct

Incorrect 📕 Omitted 📕



#### Socrato SAT/ACT Comparison Report



ACT Science - Performance By Topic

